S2255RT ROUGH TERRAIN SCISSOR LIFT



- Diesel-powered rough terrain scissor lift
- Large roll-out deck extension
- Automatic self-levelling stabilisers
- Powerful 4x4 drive
- Ideal for construction applications in constricted areas



ROUGH TERRAIN SCISSOR LIFT

DIMENSIONS S2255RT Max. working height 8.5m 6.5m Max. platform height (A) Platform size 2.73m x 1.4m Deck extension length 1.2m Overall width (B) 1.45m Overall length (C) 3.3m 2.35m Stowed height (D) Ground clearance 260mm Guardrail height 1.1m Toeboard height 150mm

PERFORMANCE	
Platform capacity (SWL)	420kg
Max. wind speed	12.5m/s
Max. drive speed (stowed)	5.2km/h
Max. drive speed (elevated)	0.66km/h
Gradeability	35%
Wheelbase	2m
Inside turning radius	2.5m
Outside turning radius	4.75m
Exit/entry angle	20°
Tyres	23" x 8.9" x 12 poly filled
Drive system	4 wheel drive

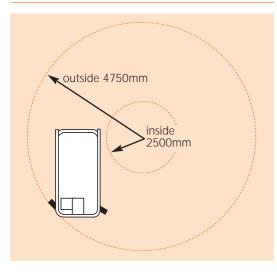
POWER

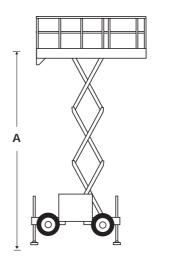
Power source

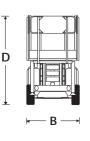
WEIGHT

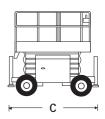
Gross weight

TURNING RADIUS









STANDARD FEATURES

- Independent articulating rear axles
- 1.2m roll-out deck extension •
- Automatic self levelling stabilisers
- Easy access maintenance modules •
- Driveable at full height •
- Diesel engine
- 4 wheel drive •

OPTIONS

Kubota diesel engine

2,360kg

- 24V DC power •
- Dual power diesel/battery •
- Non-marking tyres
- Lanyard attachments •
- Concrete formwork deck •

Snorkel

2/26 Redfern Street,

- Wetherill Park,
- NSW 2164, Australia
- t: +61 1300 900 700

www.snorkellifts.com e: sales.au@snorkellifts.com

Specifications subject to change without notice. Photos and diagrams in this brochure are for promotional purposes only. Refer to appropriate Snorkel operators manual for detailed instructions on the proper use and maintenance.

S2255RT